

INTRODUCING

GRANDVITARA

| CRAFTED FUTURISM DESIGN LANGUAGE

Signifying NEXA's endeavour to create the cars of tomorrow, Grand Vitara features NEXA's Crafted Futurism Design Language. A work of art inspired by the future, the design language is exclusively crafted to match the refined taste of the NEXA customers. The design philosophy manifests itself across three pillars:

NEXPression

A powerful expression meets a new breed of SUVs to create a design that is dynamic and aggressive. The Grand Vitara features signature design elements like the Premium Crafted Chrome Grille, Sharp 3-Point NEXTre' LED DRLs with integrated turn lamps and a bold and expressive front fascia that gives this car a high stance. Its powerful looks are amplified by the strong shoulder lines that flow seamlessly into the NEXA Signature NEXTre' Tail Lamps, while the large R17 Dual tone precision cut Alloy wheels lend the car a dominant persona. All of these come together to ensure that the Grand Vitara is a breed that will turn heads on every road and across every terrain.



NEXTech

The Grand Vitara is not just any SUV. It's a new breed of SUVs that comes loaded with advanced features to make your drives more exciting and convenient. Powered by the revolutionary Intelligent Electric Hybrid System, the Grand Vitara gives you a refined and quiet driving experience. The Suzuki AllGrip Select variant with its legendary off-roading prowess lets you tackle the toughest of terrains with ease. The in-built next-gen Suzuki Connect allows you to remotely connect to your car. But that's not all. With a host of tech features such as the Head Up Display, 360 View Camera, Wireless Charger and the new SmartPlay Pro+ Infotainment System, the Grand Vitara caters to the modern buyer's every need and ensures every drive is more exciting and more convenient.

NEXPerience

The Grand Vitara comes with exclusive NEXPeriences that are at par with global standards to curate a truly international lifestyle for the ever-evolving NEXA customers. With features like the Panoramic Sunroof, Ventilated Seats and a full digital instrument cluster with 17.78 cm MID, this new breed of SUVs is equipped for utmost comfort.







I INTELLIGENT ELECTRIC HYBRID SYSTEM

Silent. Green. Smooth.

The revolutionary Intelligent Electric Hybrid System from Maruti Suzuki offers unparalleled fuel efficiency. As per MSIL internal testing standards and conditions, the Grand Vitara has a range of 1200 km¹ on a single tank of fuel. Maruti Suzuki claims that the Grand Vitara is India's most fuel efficient SUV². This strong hybrid system allow you to select the EV mode, which uses only the electric motor to propel the car, and results in zero emissions.


The Hybrid mode leverages energy from the battery pack and petrol engine, resulting in excellent fuel efficiency along with uncompromised performance.

The Self Charging Hybrid Electric mechanism provides you with a long driving range without the inconvenience of long charging durations and expensive charging infrastructure setups resulting in:

- Enhanced performance
- Lower CO₂ emissions
- Excellent fuel efficiency
- Quieter drives
- No range anxiety







I SUZUKI ALLGRIP SELECT

Outdoorsy. Adventurous. Exciting.

The Grand Vitara takes control of every road thanks to the off-roading prowess of Suzuki AllGrip Select, the legendary four-wheel drive technology from Suzuki. The electronically controlled four-wheel drive system with selectable driving mode uses a simple push-and-turn dial so you can control the driving style depending on the road surfaces or conditions. This superior capability of the Grand Vitara gives the driver the confidence to take on any challenging terrain while ensuring high fuel efficiency and peace of mind. The AllGrip Select lets you choose from 4 driving modes – Auto, Sport, Snow and Lock.

- In **AUTO** mode, the vehicle prioritises fuel economy and switches between two-wheel drive and four-wheel drive depending on the road surface and driving conditions
- In **SPORT** mode, by regulating traction control and throttle input, the dynamics are optimised for sporty driving, such as on winding roads
- In SNOW mode, stability is maximised to make driving through snow, unpaved or other slippery surfaces easier
- In **LOCK** mode, the rear wheels are allocated power preemptively and torque is distributed to all four wheels equally to maximise traction when driving on tough surfaces









I NEW AGE TECHNOLOGY

Panoramic Sunroof

Enjoy a wide and stunning view in every drive with the stylish panoramic sunroof that gives you a spacious and airy feel.

Head Up Display

The Head Up Display lets you enjoy your drives without taking your eyes off the road. Now you get turn-by-turn navigation and can also check the Speed, RPM, Fuel Economy, AC functions, and warning notifications all in your line of sight.

• Digital Multi-information Display

The digital MID combines form with function. The futuristic looking display provides vital information as well as turn-by-turn navigation, incoming call alerts, TPMS display and more.

Wireless Charger

Whether you are navigating through the city or exploring the great outdoors, the Grand Vitara comes with a Wireless Charger that lets you charge your phone with utmost convenience.

Next-gen Suzuki Connect

Stay connected to your car with the in-built next-gen Suzuki Connect - An Advanced Telematics Solution. It offers 40+ connected features, letting you remotely control the Air-conditioning³, unlock doors, get real-time vehicle status, security and safety alerts as well as keep up with your vehicle's health. Also experience the convenience of a connected world with smartwatch compatibility & Suzuki Connect Skill for Amazon Alexa⁴.

• SmartPlay Pro+

The SmartPlay Pro+ comes with a 22.86cm (9") HD display and an intuitive user interface. The on-board voice assistant along with Wireless Android Auto®5 and Apple CarPlay®6 offer a truly hands-free experience.



A NEW ERA OF COMFORT AND CONVENIENCE

Ventilated Seats

The Ventilated Seats in the front row keep you comfortable no matter what the temperature is outside.

Auto AC

Set the desired temperature and enjoy your drive. The Auto AC automatically monitors the cabin temperature and regulates the temperature and blower speed so that you don't have to.

Cruise Control

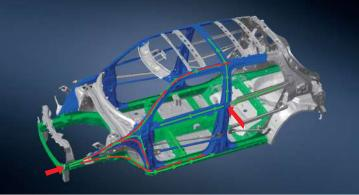
Rule the roads effortlessly with the Grand Vitara. Thanks to its Cruise Control feature that lets you pick and maintain any cruising speed above 40 km/h on those long highway stretches.

• Paddle Shifters

Enjoy the thrill of having power at your fingertips thanks to the 6-Speed Automatic Transmission with steering mounted Paddle Shifters that ensure a smooth and engaging driving experience.











I ADVANCED SAFETY

Fierce and dominating from outside. Comfortable and safe inside. The Grand Vitara comes equipped with NEXA Safety Shield, a host of standard safety features, across all its variants.

Suzuki TECT Platform

The Grand Vitara is built on Suzuki's renowned TECT platform with extensive usage of high tensile steel for effective absorption and dispersion of crash energy.

• 6 Airbags

The Grand Vitara comes equipped with 6 Airbags (front, side & curtain) for improved passenger safety.

Tyre Pressure Monitoring System

The Tyre Pressure Monitoring System (TPMS) displays the individual tyre pressure on your Grand Vitara and warns you in the event of a change in tyre pressure thereby ensuring optimum riding comfort and increased safety on the road.

• 360 View Camera

Experience the ease of driving and parking in tight spaces with multiple view modes to choose from including a Virtual Bird's Eye View, Approaching Object Detection (AOD) feature and steering based dynamic gridlines that project the path.

• Hill Descent Control & Hill Hold Assist

The Grand Vitara comes equipped with Hill Descent Control. This technology ensures that your car descends in a controlled manner while going down a steep slope. It automatically applies the brakes no matter how steep the slope is.

The Hill Hold Assist automatically activates when you brake while driving uphill and prevents your car from rolling backwards.

TECHNICAL SPECIFICATIONS & FEATUR	RES	SMAR	T HYBRID		INTELLIGENT ELECTRIC HYBRID				
	Sigma	Delta	Zeta	Alpha	Zeta+	Alpha+			
DIMENSIONS & WEIGHT									
Length (mm)	4345								
Width (mm)	1795								
Height (mm)	1645								
Wheelbase (mm)	2600								
Turning Radius (m)	5.4								
Fuel Efficiency (km/l) ⁷	21.11	(MT), 20.58	(AT), 19.38 (AT)	27.97 (e-CVT)					
Fuel Tank Capacity (L)	45								
Seating Capacity (nos)				5					
Kerb Weight (Kg)	[MT]: 1,150 - 1,185, 1260 (AllGrip) [AT]: 1185 - 1210				1290 - 1295				
Gross Vehicle Weight (Kg)	2WD 5MT- 1645/ 2WD 6AT - 1670/AllGrip 5MT - 1720				1755				
ENGINE									
Displacement (cc)	1462				1490				
Fuel Type	Petrol				Petrol				
Max Power [1 kW = 1.35962 PS]	75.		103.06 PS @	68 kW @ 5500 rpm [92.45 PS @ 5500 rpm					
Max Torque (Nm@rpm)	136.8 @ 4400 122 Nm @ 4400 - 4800								
HYBRID									
Total System Max. Power [1 kW = 1.35962 PS]	_				85 kW [115.56 PS]				
Battery Type	-			Lithium-ion					
Battery Voltage	_				177.6 V				
Motor Generator Type	-				AC Synchronous Motor				
Max Power (kW@rpm)		-			59 @ 3995				
Max Torque (Nm@rpm)	-				141 @ 0-3995				
ISG		12V-	6Ah (Li-ion)			_			
TRANSMISSION						CVIT			
Type	5MT		5MT/6AT		e-	CVT			
DRIVE				DIAND / AllCrim					
Туре	2WD			2WD / AllGrip (MT Only)	21	WD			
SUSPENSION				· · · · · · · · · · · · · · · · · · ·					
Front	MacPherson Strut								
Rear	Torsion Beam								
BRAKES									
Front	Ventilated Disc								
Rear	Solid Disc								
WHEEL & TYRE SIZE									
215 / 60 P17	Steel Wheel With Dual Tone Pred				cision				

Front	Ventilated Disc								
Rear WHEEL & TYRE SIZE	Solid Disc								
215 / 60 R17	Steel Wheel With Dual Tone Precision Full Wheel Cap Cut Alloy Wheels								
FEATURE SPECIFICATIONS	ς	SMART HYBRID INTELLIGENT E							
	Sigma	Delta	Zeta	Alpha	Zeta+	Alpha+			
EXTERIOR Dual-Tone Exterior (in select colours)			_	-		,			
Chrome Belt Line Garnish	_	_	<u>−</u> ✓	√ √ Dlade	√ √	√ √			
Roof Rails Roof-end Spoiler	_ ✓	✓ -		Black ✓	✓	ver ✓			
Skid Plate (Front & Rear) Projector Headlamps	Bi-Ha	logen Si	lver L	ED.		Grey rome Plating)			
LED Position Lamp LED Daytime Running Lamps (DRLs)	√	√	✓ ✓	✓	✓	√			
Auto Headlamps LED Tail Lamps			√ √	√ √	/	4			
Follow-me Home Headlamps ORVMs with Turn Indicator	_	_	V	V	V	V ✓			
Shark Fin Antenna	✓	√	✓ ✓	✓	✓	✓			
Front Variable Intermittent Wipers Rear Window Wiper & Washer	_ _	_ _	✓ ✓	✓ ✓	✓	✓			
INTERIOR Dual Tone Interior (Black + Bordeaux)	✓	√	✓	√	_	_			
with Silver Accents All Black Interior with Champagne Gold Accents	_	_	_	_	√	√			
Ambient Lighting 10.6 cm Information Display (TFT Colour)		_ ✓	Doo	r Spot	Door Spo	t + IP Line			
Digital Instrument Cluster with 17.7 cm TFT	_	_			√	√			
Soft Touch IP with Premium Stitch Leatherette Seats^	_	_	_	✓ (Bordeaux)	_	✓ (Black)			
Leatherette Steering Wheel^ Chrome Inside Door Handle	✓	_ ✓		√ ✓		✓			
Door Armrest Spot Map Lamp (Roof front)	Black ✓	Fabric	Bordea	ux PVC + Stitch	Black PV ✓	C + Stitch			
Glove Box Light Front Footwell Light (Driver & Co-driver side)		✓	√ ✓	√	√				
Puddle Lamps	_	_	_	_	-	√			
Trunk/Luggage Room Lamp COMFORT & CONVENIENCE	_	√	√	√	V	√			
Panoramic Sunroof Ventilated Seats(Driver + Co-driver)	_ _	_ _	_	√	√ -	√			
Head Up Display Wireless Charger	_	_	_	_	√	, ,			
Paddle Shifters (AT only)	_	_ ✓	_ ✓	✓	_	_			
Suzuki Connect Front Sliding Armrest (with storage)		√	✓ ✓	√	√	✓ ✓			
Rear Fast Charging USB Port (A & C Type) Adjustable Tilt & Telescopic Steering	✓	√	✓	√	✓	√			
Cruise Control Steering Mounted Controls	— Audio	√	✓	✓	✓	✓			
(Audio, BT, Cruise Control)	Command Only	,	√	√	√	√			
Keyless Entry Push Start/Stop Button	✓	✓ ✓	√ ✓	✓ ✓	✓	✓			
Orive Mode Selector Auto AC	✓		_ <u> </u>	AllGrip only ✓	_ ✓	_ ✓			
Rear AC Vents Height Adjustable Driver Seat	✓	√	✓	✓	√	√			
60:40 Folding Rear Seats Reclining Rear Seats	√ ./	√ ./	√	√ ./	· /	√			
Power Windows (Driver-side Auto Up/Down)	✓	√	√	√	V	√			
Auto Folding ORVMs Electrically Foldable ORVMs	_ ✓	_ ✓	✓ ✓	√	√	√			
Vanity Mirror (Driver + Co-driver) Vanity Mirror Lamp (Driver + Co-driver)	✓	✓	✓	✓	✓	√			
Accessory Socket (Center Console) Accessory Socket (Luggage Room)	✓	√	√	√	√	√			
Gear Shift Indicator (MT Only)	√	√	√	√	<u> </u>				
Rear Center Armrest with Cup Holder Front & Rear Door Bottle Holder (1000ml)	✓	✓	✓	✓	✓	✓			
INFOTAINMENT SYSTEM SmartPlay Pro+	_	_	✓	✓	✓	✓			
SmartPlay Pro ARKAMYS Sound Tuning	_ _	√	_ 			_ _			
Premium Sound System Tweeter (2 nos)	_	_	- -			√			
SAFETY & SECURITY		_	V	V	V	V			
Dual Front Airbags (Driver + Co-Driver)^^ Front Side and Curtain Airbags ^^	_	_	✓	√	✓	✓			
360 View Camera Reverse Parking Camera	_		_ <u> </u>	√	_ ✓	✓			
Rear Parking Sensors Tyre Pressure Monitoring System (TPMS)	✓	✓	✓	√	✓	√			
Electronic Stability Program (ESP)	✓	√	√	√	√	√			
Hill Hold Assist Hill Descent Control Front Sout Bolt Bro-Tonsioner with Force Limiters	_	_	–	AllGrip only	-	-			
Front Seat Belt Pre-Tensioner with Force Limiters Front Seat Belt Height Adjuster	✓ ✓	√ √	✓ ✓	√	√ ✓	√			
all Seats Belts (3 - Point ELR) Seat Belt Reminder (Driver + co-driver) - Lamp & Buzzer	✓ ✓	√	✓ ✓	✓	✓	✓			
SOFIX Child Seat Anchorages Ingine Immobilizer	1	√	√	√	√	√			
Day & Night Adjustable IRVM	Mar	nual	v	,	Auto	,			
Varning Lamp/Reminder for Low Fuel, Door Ajar, Headlamp On)	✓	✓	✓	✓	✓	✓			
Speed Warning Buzzer# SUZUKI CONNECT**	✓	✓	✓	✓	✓	✓			
Safety and Security Emergency Alerts	_	√	✓	√	√	./			
Breakdown Notification	-	√	✓	√	V	√			
tolen Vehicle Notification and Tracking ow-away and Tracking	_	√	✓ ✓	√	√ ✓	✓			
Geo-Fence ime Fence	_	√	✓	√	✓	✓			
/alet Alert Frips and Driving Behaviour	_	✓	✓	✓	✓	✓			
rip Summary	_	√	√	√	√	√			
Priving Behaviour Chare Trip History	_	✓	✓ ✓	√	√	√			
rea Guidance 'ehicle Location Sharing	_ _	√	√ ✓	✓	√	√ ✓			
Alerts and Notifications Overspeed	_	√	· ✓	√	√	J			
Seatbelt	-	√	√	V	√	V			
Crip (Start & End)	_	✓	✓	✓	√	√			
ow Fuel ow Range	_ _	✓ ✓	√ ✓	√ ✓	√ ✓	√ ✓			
Dashboard View Remote Functions	_	✓	✓	✓	✓	✓			
Ooor Lock/Cancel Lock	_	√	✓	√	√	✓			
Hazard Light ON/OFF Headlight OFF	_	✓	✓	✓	√	✓			
AC ON/OFF (AT only) Alarm	_ _	√	√	√	√ √	√ √			
Immobilizer Reguest	_	✓	✓	√	✓	✓			

Safety Shield

Standard Across All Variants

Immobilizer Request

Smartwatch Connectivity Alexa Skill Connectivity****

NEXA

Battery Health

ABS WITH EBD

■ SUZUKI-TECT BODY

■ DUAL FRONT AIRBAGS

- AVAILABLE COLOURS


■ SEAT BELT PRE-TENSIONERS WITH FORCE LIMITERS

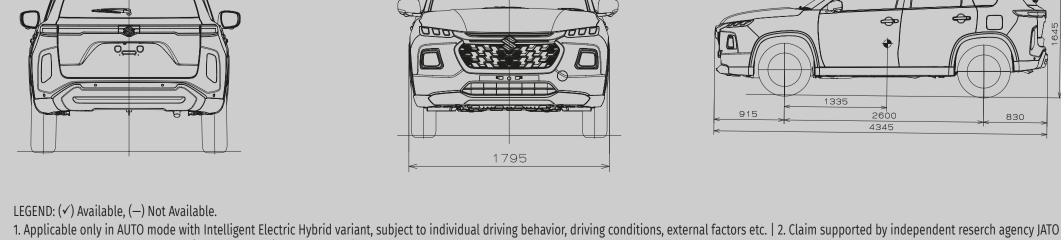
SIDE IMPACT COMPLIANCE

■ FULL FRONTAL IMPACT COMPLIANCE, FRONTAL OFFSET COMPLIANCE,

■ PEDESTRIAN PROTECTION COMPLIANCE

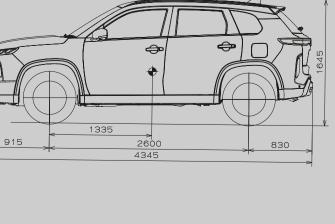
■ ISOFIX CHILD SEAT ANCHORAGES







1795



dynamics Limited for SUV category (excluding PHEV) on 20-July-22. | 3. Remote AC operation is available only in 6-Speed Automatic Transmission variant. Suzuki connect is subscription-based and a network-dependent telematics solution. For detailed features refer to the Suzuki Connect brochure. | 4. Amazon, Alexa, and all related marks are trademarks of Amazon.com, Inc. or its affiliates. | 5. Android Auto™ extends the Android platform into the car in a way that's purpose-built for driving. It is designed to minimise distraction so you can focus on driving with Google™ services like Google Maps™ and Google Search™. Get the Android Auto app on Google Play™. Android Auto is available in the countries listed at the following link: https://www.android.com/auto/#hit-the-road. Most phones with Android 5.0+ work with Android Auto: https://support.google.com/androidauto/#6140477. Android Auto, Google Play and other marks are trademarks of Google Inc. | 6. Apple and iPhone are trademarks of Apple Inc. registered in the U.S. and other countries | Apple CarPlay is a trademark of Apple Inc., Apple CarPlay is available in the countries listed in the following link: http://www.apple.com/ios/feature-availability/#applecarplay-applecarplay | Apple CarPlay is compatible with the iPhone models listed in the following link: http://www/apple.com/ios/carplay | 7. Under the process of certification under Rule 115(G) of CMVR 1989. | #If the vehicle's speed exceeds 80 km/h, then the primary level warning will beep twice every minute. And, if the speed goes above 120 km/h, the secondary level warning will keep beeping. If the vehicle's speed slows down to 118 km/h, primary warning will resume. If the vehicle is slowed down to 78 km/h, speed alert warning will stop. This buzzer does not indicate any malfunction in the vehicle. | ^Some parts of the leather appointed upholstery will contain man-made material. | ^^For details on functioning of safety features including airbags, kindly refer to the Owners Manual.